# Video-Assisted Speech-to-Speech (VA-STS)



#### **How-to Instructions for STS Users**

Video-Assisted Speech-to-Speech allows a person who has a speech disability to use both a **telephone** and a **video device** to make relay calls.



To connect to Speech-to-Speech North Carolina Service dial **711** or call **1-877-735-8261** 

### To Access Zoom from Computer or Laptop



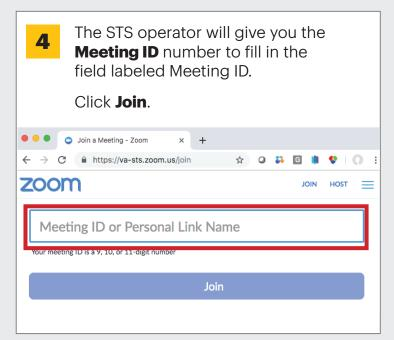
Connect to Speech-to-Speech with your phone, dial:

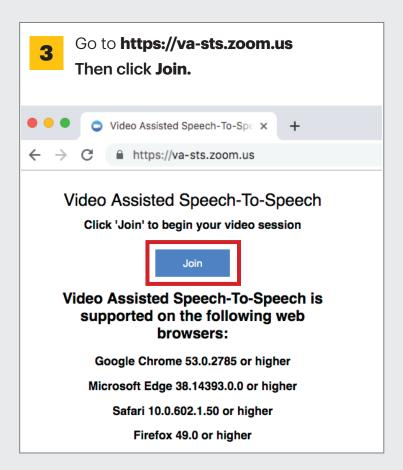
**711** or

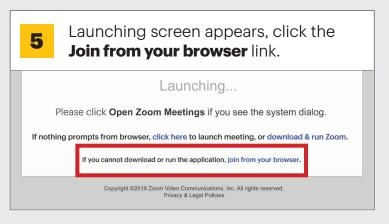
1-877-735-8261

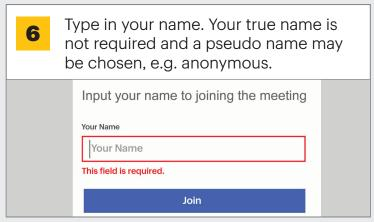
2 Inform the STS operator that you would like to make a VA-STS call.

The STS operator may give you instructions if needed.









## For more information, contact the STS North Carolina Customer Service 1-877-787-1989

Once connected, click the **X** on the right side. Your computer webcam should turn on.

If not, move your mouse to the lower left and click the **Start Video** icon.



This is a one-way video connection – the STS operator will see you but you will not see the operator.

You are all set to give the STS operator your call instructions using STS with VA-STS.



When your VA-STS phone call ends, click **Leave Meeting** to "hang up" and log out.

**NOTE:** If you do not log out, you will remain connected to the meeting room.



### Important Information

Before making your first VA-STS call, you are encouraged to request **one-on-one training**, in person or remotely, to facilitate a quality experience with VA-STS.

Please call the STS North Carolina Customer Service at **1-877-787-1989** for more information or assistance.

